

To bail out or not to bail out? Crisis politics, credibility, and default risk in the Eurozone

European Union Politics 2015, Vol. 16(3) 325–346 © The Author(s) 2015 Reprints and permissions: sagepub.co.uk/journalsPermissions.nav DOI: 10.1177/1465116515575580 eup.sagepub.com



Jørgen Bølstad

Swiss Federal Institute of Technology Zurich (ETHZ), Switzerland

Christoph Elhardt

Swiss Federal Institute of Technology Zurich (ETHZ), Switzerland

Abstract

We examine the impact of signals regarding the Eurozone's bail-out commitment on government bond spreads in the Eurozone's periphery, analysing the effect of positive, negative and mixed statements and decisions by the EU, the ECB and Germany. We construct a dataset of relevant events, and estimate their effects using distributed lag models, providing a number of robustness checks. Our main argument is that investors react to statements from credible actors, but largely ignore statements from less-credible actors, awaiting actual decisions. Accordingly, positive statements from the ECB have clear effects, while those from Germany and the EU do not. Furthermore, ECB decisions appear to be anticipated and thus have no short-term effects, while we find clear effects of positive decisions by Germany and the EU.

Keywords

Bail-outs, debt crisis, default risk, Eurocrisis, Eurozone

Introduction

Europe's sovereign debt crisis illustrates that bond investors have to assess not only whether they can trust national governments to remain solvent, but also whether they can expect external actors to provide necessary support when a country is no longer able to service its debt. However, existing studies on sovereign debt over-whelmingly focus on national sources of default risk and leave international factors aside (e.g. Bechtel, 2009; Bernhard and Leblang, 2006; Breen and McMenamin, 2013; Hatchondo and Martinez, 2010; Kolb, 2011; Mosley, 2003; Sattler, 2013).

Corresponding authors:

Jørgen Bølstad or Christoph Elhardt, Center for Comparative and International Studies (CIS), Swiss Federal Institute of Technology Zurich (ETHZ), Haldeneggsteig 4, 8092 Zurich, Switzerland. Emails: joergen.boelstad@eup.gess.ethz.ch or christoph.elhardt@eup.gess.ethz.ch

After the disclosure of Greece's actual public deficit in October 2009, the Eurozone witnessed a dramatic divergence in long-term government bond yields, with Germany on one side, and Greece, Ireland, Italy, Portugal and Spain (referred to as the GIIPS countries) on the other. We argue that national factors alone are insufficient to explain these spreads, as they are also shaped by markets' beliefs regarding the probability of bail-outs and the extent of risk-sharing inside the Eurozone. A more complete model of sovereign bond yields for Eurozone members thus also has to include investors' assessment of the probability that a country will be rescued in case of insolvency.

This study examines the effects of statements and decisions regarding financial support and different forms of risk-sharing within the Eurozone on the long-term government bond yields of the GIIPS. At the European level, our analysis includes the results of all major summits and meetings and relevant statements by European Union (EU) policy-makers as well as the European Central Bank (ECB)'s crisis-related measures and statements. We also examine the effects of statements and decisions by Germany – by far the largest economy and creditor within the Eurozone. We argue that investors continuously update their trust in the commitment of Eurozone policy-makers to avoid sovereign defaults among its members.

This study makes a number of contributions vis-a-vis several strands of existing literature. As mentioned, the role of international factors in determining default risks has so far garnered limited academic interest (notable exceptions are Goldbach and Fahrholz, 2011; Smeets and Zimmermann, 2013). By analysing the effects of international factors on bond markets, we contribute both to the general literature on the relation between financial markets and politics (Bechtel, 2009; Bechtel and Schneider, 2010; Bernhard and Leblang, 2006; Breen and McMenamin, 2013; Sattler, 2013), and to the more specific literature on Europe's sovereign debt crisis (Aizenman et al., 2013; Beetsma et al., 2013; Beirne and Fratzscher, 2012; McMenamin et al., 2015; Mohl and Sondermann, 2012). Our results generally confirm that statements and decisions about financial support for stressed economies do have significant effects on markets' perceptions of default risk.

An additional contribution of this study is the construction of a new dataset, distinguishing between different types of signals and thus allowing a more nuanced and theoretically relevant analysis. The dataset includes all relevant decisions and statements by the EU, the ECB and Germany from 2009 until 2012. In contrast to related studies (Goldbach and Fahrholz, 2011; Smeets and Zimmermann, 2013), we distinguish between positive, negative and mixed statements and decisions, and our analysis demonstrates that this matters, as markets do indeed react differently to these types of signals.

The more detailed dataset also sets our analysis apart from a growing number of studies investigating the effects of crisis news on bond spreads (e.g. Beetsma et al., 2013; Büchel, 2013; Gade et al., 2013; Mink and de Haan, 2013; Mohl and Sondermann, 2012). In contrast to these studies that sort their data into general news categories, we argue that markets should react more strongly to statements by

credible actors, whereas the statements of less-credible actors are seen as cheap talk. In line with these expectations, we find that the ECB, arguably the most credible actor in the Eurozone, was able to reassure markets with its statements while positive statements by Germany and the EU had no clear effects. Yet, when European and German policy makers reached positive decisions yields on GIIPS' bonds did indeed fall.

Theory and hypotheses

It is commonly argued that bond yields respond to changes in the perceived probability of default. The other key drivers of yields are taxability and liquidity, which are less relevant for explaining short-term changes. We therefore assume that changes in bond spreads reflect changes in the issuers' perceived risks of default (see the Online Appendix for a further discussion of this topic). The crucial question is thus how perceptions of default risks are formed and what influences these perceptions. While the national sources of default risks are already well understood, we argue that its international drivers have received limited attention.

In the vast economic literature on sovereign debt, there are two broad views on how to account for investors' perceived probability of being repaid in full. The first and widely accepted view holds that a country's solvency and thus the yields it has to pay is determined by a bundle of fundamental variables. Accordingly, a deterioration of the GIIPS' fiscal positions and economic prospects raised investors' perceived risk of default and led them to demand higher yields (Aizenman et al., 2013; Ghosh et al., 2013).

While proponents of the second view accept the importance of fundamental variables, they argue that there are multiple equilibria between investors' perceived probability of default and underlying fundamentals (Beirne and Fratzscher, 2013; Lane, 2012). The surge in spreads within the Eurozone might therefore only be weakly related to fundamentals and rather be driven by self-fulfilling 'movements of distrust' (Corsetti and Dedola, 2011; De Grauwe and Ji, 2012). If markets lose trust in the sustainability of countries' sovereign debt, the argument goes, they demand higher yields which, in turn, makes default more likely without any considerable shift in underlying fundamentals. De Grauwe and Ji (2013: 15) point out, for instance, that 'a significant part of the surge in the spreads of the peripheral Eurozone countries during 2010–11 was disconnected from underlying increases in the debt to GDP ratios and fiscal space variables'.

While both of these views identify relevant explanations of perceived overall default risks, most existing studies neglect the role of international factors (e.g. De Haan et al., 2014). We argue that investors' probability of being paid in full not only depends on whether a country remains solvent, but also on the probability of the Eurozone providing assistance in the case of insolvency. In keeping with the terminology of a few earlier studies (e.g. De Grauwe and Ji, 2013; Mosley, 2004), we further argue that investors' subjective assessments of this probability can be seen as a degree of trust. We define trust as investors' subjective probability ranging

from 0 to 1, where 1 would indicate certainty that countries will be bailed out and 0 would indicate certainty that they will not be - and that the no bail-out clause of the Maastricht treaty will be honoured. In other words, trust here relates to a subclass of investment risk in which an actor's expected gains reflect uncertainty regarding the bail-out commitment of the Eurozone.

We assume that the more skeptical investors are about the solvency of governments, the more important their degree of trust in the Eurozone's bail-out commitment becomes. In line with previous studies showing that financial market reactions are not constant over time (for an overview see De Haan et al., 2014), we expect the effect of bail-out commitments to be strongest in times of crisis where markets question a government's ability and willingness to service its liabilities on its own. This insight is particularly relevant for the Eurozone's periphery: as markets have gradually lost confidence in national governments, they have looked to the Eurozone's key policy-makers for reassurance. Accordingly, spreads on the GIIPS's ten-year bonds should be strongly dependent on signals regarding the Eurozone's commitment to avoid default among its members.

Taking the efficient market hypothesis as our theoretical point of departure (Fama, 1991), we assume that bond yields reflect all relevant and publicly available information. Put differently, markets should only react to information that is credible and not already priced in. Conversely, information that is anticipated or deemed non-credible should not systematically influence bond yields (e.g. Bechtel and Schneider, 2010; Bernhard and Leblang, 2006; Schneider et al., 2009). We therefore expect that new and credible information regarding the extent of risk-sharing inside the Eurozone influences investors' level of trust, which, in turn, shapes their overall assessment of the probability of being repaid in full, and thus ultimately the yields they demand on government bonds. In other words, investors update their level of trust in light of statements and decisions that contain unanticipated and reliable information about the Eurozone's bail-out commitment.

To examine this empirically, we look at relevant statements and decisions by three actors: at the European level, we focus on the collective decisions and statements by the European Council, the Economic and Financial Affairs Council (ECOFIN) and the Euro-group, as well as the ECB, and analyse their effects on GIIPS' spreads.¹ This includes the results of all major Eurozone summits and meetings, all standard and non-standard policy measures by the ECB, as well as all relevant statements by the EU and ECB policy-makers between 2009 and 2012. With regard to the influence of specific countries, we limit our analysis to Germany – the largest economy and creditor in the Eurozone. Here, we investigate the effects of relevant statements and decisions by the Bundestag and major policy-makers such as Chancellor Merkel, Finance Minister Schäuble and the heads of the ruling coalition parties.

We further distinguish between positive, negative and mixed statements and decisions. Positive statements and decisions generally reflect the EU's, Germany's or the ECB's willingness to save the Euro, to provide financial support

to the GIIPS and to avoid debt restructuring, defaults or the exit of countries from the Economic and Monetary Union (EMU). More specifically, the following measures and proposals fall under this category. First, statements and decisions to bailout troubled Eurozone economies, to set-up or increase the European Financial Stability Facility (EFSF) or the ESM (European Stability Mechanism), to mutualize debt in the form of Eurobonds or to set up a common deposit insurance scheme for Eurozone banks (Corsetti et al., 2013). Second, the ECB's Security Markets Program (SMP), and Outright Monetary Transactions (OMT), as well as its Long Term Re-Financing Operations (LTRO) also fall in the positive category. The SMP and OMT programs can be interpreted as attempts to reassure markets that temporarily illiquid governments will not be forced to default on their debt. Negative statements, in contrast, reflect actors' reluctance towards all these points and their acceptance of debt restructuring, defaults or the exit of countries from the EMU. Lastly, mixed statements and decisions are ambivalent in that they allude to both positive and negative elements. Employing these categories, our baseline hypothesis is as follows.

H1: Positive statements and decisions lower the spreads between GIIPS bonds and German bonds, while negative statements and decisions increase them.

The effects of mixed signals are naturally more ambiguous as they depend on the balance between positive and negative elements. If these elements cancel each other out, mixed signals should not change investors' level of trust. If, however, either positive or negative elements dominate, mixed statements and decisions could have either positive or negative effects. Still, we would expect that these effects are smaller than those of signals with clearer contents. Based on these considerations, we derive the following hypothesis.

H2: Mixed signals have weaker effects than clear positive or negative ones.

In line with the efficient market hypothesis, we further assume that rational investors shift their portfolios in anticipation of relevant decisions, to the extent that these decisions are predictable. As noted above, investors should seek to anticipate decisions by reacting to statements containing relevant and credible information about future policies. However, the predictability of future decisions varies considerably among different actors. Predicting actors' future decisions based on their present statements is possible only to the extent that they are indeed willing and able to do what they say. We therefore expect investors to consider actors' credibility and capacity when interpreting their statements. The stronger the incentives for policy-makers to reveal their true preferences and to keep their promises, and the greater the capacity to do so, the stronger the effects of their statements are expected to be compared with their decisions. Conversely, statements by less-credible or less-capable actors should be discounted, while the market awaits actual decisions. Within the Eurozone, we argue that the ECB's decisions are easier to predict than those of Germany and the EU. It not only has the weakest incentives to engage in cheap talk, but also has the greatest capacity to bail-out weak economies and to guarantee financial stability inside the EMU. In contrast, elected officials both in Germany and at the European level are caught between the demands of their domestic audiences and those of the bond markets. Their aim is not only to reassure the markets but also to assuage their constituents' skepticism towards bailouts. The tension between these two goals creates an incentive to conceal their true preferences with regard to the relative importance of their goals and to engage in threats and bluffs (Bechtel and Schneider, 2010: 210). As a result, statements by the ECB are expected to have greater effects than those of German and European policy-makers. We thus derive the following hypothesis.

H3: For the ECB, the effect of statements is larger than that of decisions, while for Germany and the EU, decisions have larger effects than statements.

Data on statements and decisions

To test our hypotheses, we examine the period from 1 January 2009, until 31 December 2012. This includes a period of relative tranquility on European bond markets lasting until the revelation of new budgetary figures by Greece's government in October 2009 and the resulting periods of extreme volatility.

For the period in question, we have used several different sources to construct a dataset of statements and decisions by Germany, the ECB as well as the European Council, ECOFIN and the Eurogroup. Following Beetsma et al. (2013), our main source is a daily newsflash provided by the web site Eurointelligence (2014). Eurointelligence is a specialist, internet-based service that covers the most important daily political, economic and financial events within the Eurozone. It does so by combining its own reporting on EMU with an extensive coverage of Eurozone related news in both international and national information sources. It does not only contain the most important news from Brussels and Frankfurt, but also extensively covers German decisions and statements. We chose Eurointelligence as our main data source as it arguably provides a more balanced and complete account of daily, Eurozone related statements and decisions than any single national newspaper or press agency.²

Our second main data source, complementing Eurointelligence, is the comprehensive online chronology of the Euro-crisis compiled by the European Commission (2014). This web page contains all relevant decisions and statements by Eurozone institutions and policymakers over our sample period. We primarily used it to code decisions by the European Council, the ECOFIN and the Eurogroup as well as to crosscheck and verify the completeness and accuracy of statements and decisions obtained from Eurointelligence. Lastly, we complemented the above sources with a list of crisis related events provided by Smeets and Zimmermann (2013), an online Euro-crisis timeline by the think tank Bruegel (2014), and the documentation service of the German parliament (German Bundestag, 2014).

The triangulation of these sources ensures that we do not miss any major decisions or statements by any of our actors. In addition to the mentioned events, we include interest rate decisions by the ECB (later denoted 'Int.') to serve as controls in the analysis, but we do not discuss them as theoretically relevant events. The same applies to changes in the credit ratings of the GIIPS by the three major rating agencies (RA): Standard & Poors, Fitch and Moody's. This approach gives us a dataset containing 340 statements and decisions during the four-year period in question. Table 1 shows how these are distributed across our theoretical categories. In this table, as well as in the later table of results, we refer to statements as 'Sta.' and decisions as 'Dec.'

A few points are worth noting about the distribution shown in Table 1. First, it is clear that the EU rarely makes purely negative decisions or statements. In the data, there are only two negative statements, and no purely negative decisions. The EU's decisions are split 50/50 between positive and mixed ones (13 of each), while its statements are mostly mixed (13 versus 4 positive and 2 negative). This seems to suggest that when the EU makes a decision with negative implications, it still attempts to mix it with positive elements to reassure the market. The ECB, on the other hand, almost exclusively makes positive decisions, while making a few statements that are fairly evenly split between negative, positive and mixed. It is also worth noting that Germany by far is the most active sender, accounting for two thirds of the signals in our data. Most of these signals are statements, and over half of these 229 statements come from either Chancellor Merkel or Finance Minister Schäuble. The rest generally falls on other members of the coalition government and high party officials. Most of these statements are negative (61%) or mixed (30%), while German decisions tend to be positive (85%).

	Negative			Positive			Mixed		
	Sta.	Dec.	Int.	Sta.	Dec.	Int.	Sta.	Dec.	Total
Germany	133	I	0	19	11	0	64	I	229
EU	2	0	0	4	13	0	13	13	45
ECB	2	Ι	2	3	13	6	2	0	29
Rating Ag.	4	27	0	0	6	0	0	0	37
Total	141	29	2	26	43	6	79	14	340

Table 1. Frequencies of events in the dataset by event type.

Note: 'Sta.' refers to statements, 'Dec.' to decisions, and 'Int.' to ECB interest rate decisions. Decisions of the latter type, as well as statements and decisions by rating agencies (later abbreviated RA), are included as controls in the analysis, but not discussed as signals of theoretical interest. Their effects are reported in Table 2.

Method

As our goal is to identify the impact of certain events on asset prices, our analysis could loosely be classified as an event study (e.g. MacKinlay, 1997), although it would not be a typical example of this approach. As explained above, we are interested how the statements and decisions in our dataset influence bond spreads. We use the rates on German 10-year bonds to measure general market movement in normal returns, and define spreads from the German rates as abnormal rates of return.³ According to our argument, these abnormal rates of return on long-term government debt by the GIIPS countries will be inversely related to investors' confidence in receiving all future cash flows in full and on time. The lower the perceived overall risk of default, the lower the spreads from German bonds, and as explained above, this overall risk is partly a function of the perceived likelihood of a country receiving international help in the case of need.⁴

Before specifying our model, we make some final adjustments to the data. First, as events can only be expected to have effects on trading days, we move events that take place on non-trading days to the first subsequent trading day. This applies to 13 of our 340 events, eight of which are moved one day, while 5 are moved two days. Consistent with this approach, we treat the dependent variable as continuous over time, ignoring days on which market positions are fixed. Second, as daily bond rates essentially contain the last trading day's value plus the current day's innovation, we must expect the data to be integrated of the first order, I(1). Such data are non-stationary, i.e. lacking certain time-invariant statistical properties, making them unfit for statistical analysis, unless they are co-integrated with other covariates in the model. In this case, we do not expect co-integration, and we therefore calculate first-differences of the data (daily changes) to achieve stationarity. However, to also reduce the challenge of autoregressive heteroskedasticity, we take the natural logarithm of the spreads before differencing. In other words, we log-difference the data to get our dependent variable.⁵

Our study has a few additional features that set it apart from most event studies. First, our theoretical motivation leads us to examine many different kinds of events, rather than a single type. Furthermore, we have a large number of events, some of which inevitably occur within the same short time frames. Of our 340 registered events, 56 take place on the same day as one other, and nine take place on the same as two other events.⁶ Furthermore, as our data provide a fairly exhaustive list of the most important European-level events expected to matter for crisis-country bond rates, it also provides key events that need to be controlled for in the estimation of a given event type's effect (but note that we also control for national events in the robustness section). The effects should thus be estimated jointly, in a single model for all event types. In contrast to event studies that select subsets of data within windows around the events, we therefore retain the original time series format of our dependent variable.

Nevertheless, the notion of event windows within which impacts are examined remains important. We need to determine how the effects of specific events are to be modelled. As a preliminary step, we examine the effects of isolated events, which we define as those that have no other events taking place within a window of 12 trading days surrounding them [-5, 6]. We further leave aside what we have coded as weak statements, which leaves us with eight isolated events. Figure 1 shows the average absolute change in the log-differenced spreads over time for these eight events. The plot suggests that the effects largely appear on the same day as the events, although a considerable part also appears on the next day. As the large number of signals in the data calls for rather short windows, we will therefore initially focus on a two-day [0, 1] window, as shown in dark grey in the figure. However, as a robustness check, we also report models expanding the window one day in each direction (i.e. [-1, 1] and [0, 2]).

Expanding the event window in this way will help capturing short-term anticipation or delayed reactions. In contrast, long-term anticipation would pose a harder challenge: if markets perfectly anticipate events far in advance, there would be no clear short-term effects at all. However, as Bechtel and Schneider (2010) note, there is considerable uncertainty surrounding European policy-making, rendering the outcomes very hard to predict. Furthermore, if markets do anticipate some outcomes, this would lead to an underestimation of their actual effects, providing conservative estimates. In other words, finding short-term effects in an analysis of this kind suggests the events in question were not fully anticipated.

To set up our model, we create a $t \times m$ event-matrix (X), where t is time and m is a vector containing all available combinations of signal directions (d), actors (a),

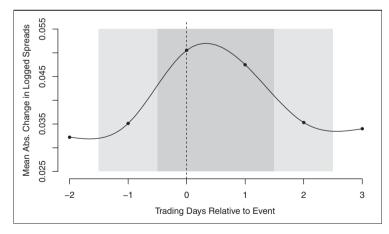


Figure 1. Average impact of isolated events over time.

Note: Isolated events are defined as signals with no other registered events within the window [-5, 6], i.e. starting five trading days before and ending six trading days after the signal in question (N of events = 8, N of outcomes = 40 per day, N of total observations over six days = 240). The shaded areas represent the three different windows captured by the DL models reported below, i.e. [-1, 1], [0, 1], and [0, 2]. and signal form (i.e. statement versus decision, *f*). This event-matrix represents a set of dummy variables taking on the value of 1 on the day an event of a given type occurs. Our model also includes some further controls. As mentioned, our data contains additional key events that are likely to move the markets, but do not fall under our definition of theoretically relevant signals. In particular, these are statements and decisions by rating agencies, and interest rate decisions by the ECB. We include these events in the event-matrix and thus control for them in the analysis, but we do not discuss them as theoretically relevant effects. (Their effects are, however, reported in Table 2, which gives the full results of our model.) We further include fixed-effects by quarter, to capture differences in trends during the period under investigation. This serves as an additional safeguard, using days within the same quarter as the baseline when estimating the effect of a given event (although this makes no practical difference to the substantive results). There are 16 quarters, represented by 15 dummy variables.

As we analyse all five GIIPS countries, we treat the data as panel data. This increases the statistical power of our tests, which is particularly useful for rare event types. The log-differencing of the spreads makes the series highly comparable in terms of relevant statistical properties, such as means and variances. As we might expect given the differencing, both a Hausman test and an *F*-test of inconsistency between the 'within' estimator (with country-fixed effects) and a pooled model confirm that the intercepts do not vary between countries (p > 0.9). We therefore report a model of the latter kind (although the other alternative would yield virtually identical results). To further validate the panel model, we also report results from country-specific models in the results and robustness section.

Specifying our initial model, we include a one-day lagged event-matrix (X_{t-1}) , along with the contemporaneous matrix (X_t) , to reflect the two-day [0, 1] event window selected above. This yields a distributed lag (DL) model, which avoids making assumptions about exactly when during the event window a given type of event exerts the most of its effect. Furthermore, our preliminary models exhibit serial autocorrelation, as judged by partial autocorrelation plots and diagnostic tests. The tests also suggest that including two lags of the dependent variable (i.e. an AR(2) model) would resolve this issue.⁷

However, even with two lags of the dependent variable, significant autoregressive conditional heteroskedasticity (ARCH) remains (Engle, 1982). It is worth noting that in the presence of non-spherical errors (i.e. autocorrelation or heteroskedasticity), the ordinary least squares (OLS) estimator is still the best linear unbiased estimator (BLUE), assuming the model is otherwise appropriate (see Kennedy, 2008). If the model represents a reasonable approximation to the observed patterns, heteroskedasticity would only undermine the standard errors. We thus initially report an AR(2)DL model, using a heteroskedasticity consistent (HC) variance–covariance matrix, robust both to heteroskedasticity between the series as well as ARCH (see White, 1980). However, while OLS is still BLUE in the case of non-spherical errors, such errors may signal a misspecification that would bias the estimates (King and Roberts, 2014). Furthermore, GARCH estimators may offer notable efficiency gains in the presence of ARCH (Bollerslev, 1986). Thus, to assess whether GARCH models would produce different results, we report country-specific ARDL-GARCH(1,1) estimates together with the country-specific ARDL results in the results and robustness section.

Formally, the initial AR(2)DL panel model with the [0,1]-window can be expressed as

$$Y_{t,c} = \alpha + \sum_{d} \sum_{a} \sum_{f} \left(\beta_{0,d,a,f} X_{t,c,d,a,f} + \beta_{1,d,a,f} X_{t-1,c,d,a,f} \right)$$

$$+ \sum_{p} \gamma_{p} Q_{p,c} + \sum_{l=1}^{2} \delta_{l} Y_{t-l,c} + \varepsilon_{t,c}$$

$$(1)$$

where the subscript *t* denotes time, while *c* denotes country, α is a constant, β_0 and β_1 are vectors of coefficients capturing immediate and lagged event effects (for events with direction *d*, actor *a*, and form *f*), *Q* is a matrix of quarter-indicators, γ is a vector of fixed effects by quarter (*p*), and ε is an error term. This gives a total of 54 parameters to estimate, using a total of 5185 observations.

Results and robustness

The key results of our main analysis are shown in Figure 2, while the full set of estimates is shown in Table 2. The figure reports cumulative effects over the [0, 1]window in question $(\hat{\beta}_0 + \hat{\beta}_1)$, with significant estimates in black, and insignificant ones in grey.⁸ Hypothesis 1 holds that positive signals reduce spreads, and negative ones increase them. With regard to negative signals, this hypothesis finds some support, as both negative statements from Germany and the ECB appear to have significant effects in the expected direction. While the effect of negative German statements may seem small compared with other estimates, it should be noted that this category is by far the most common in the data, making up 39% of the registered cases. The cumulative effect of all of these statements is thus likely to be considerable. Turning to EU signals, we find no significant effect of negative statements. In other words, our results do not confirm the conclusion that governments on average have faced higher financing costs after EU crisis meetings (Smeets and Zimmermann, 2013). Furthermore, these results are only partly consistent with the conclusion that negative signals, or bad news about the GIIPS, in general have increased bond spreads (Beetsma et al., 2013; Mohl and Sondermann, 2012), although it also should be noted that apart from German statements, our data contain few clearly negative signals.

With regard to positive signals, hypothesis 1 receives reasonably strong support. All estimates are in the expected direction, reducing spreads, and three out of six are clearly significant. More importantly, the results are perfectly consistent with a combination of hypotheses 3 and 1. Hypothesis 3 holds that among signals from Germany and the EU, decisions should have the greatest impact, while ECB

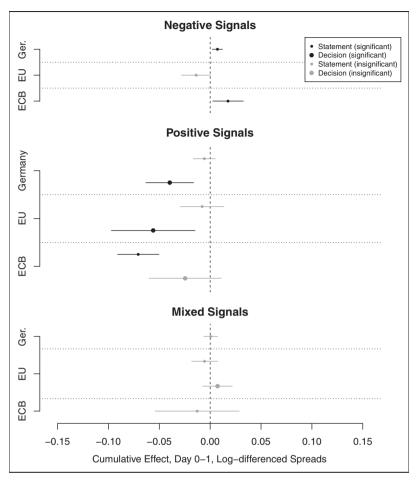


Figure 2. Estimated average effects across the GIIPS countries.

Note: The reported effects are calculated as $\hat{\beta}_0 + \hat{\beta}_1$. The error bars give 95% confidence intervals; statistically significant estimates are shown in black, insignificant ones in grey. The tests are based on analytical standard errors, calculated using a generally heteroskedasticity consistent covariance matrix.

statements should be more important than decisions, as the ECB will generally act in accordance with its statements enabling investors to anticipate its future policies. Thus, for the types of signals expected to matter the most for each actor, hypothesis 1 holds: Positive decisions by the EU and Germany have significant effects, while their statements do not. In contrast, ECB statements have significant effects, while ECB decisions do not.

Our results thus show that German and EU policy-makers were able to reassure markets when they sent clear and strong signals in the form of decisions. With regard to Germany and the EU, actions mattered more than words. While these results are partly in line with other studies (e.g. Mohl and Sondermann, 2012), they

	t		t – I			
	Estimate	Standard error	Estimate	Standard error		
Intercept	0.004	0.003				
Sta.Ger.Neg	0.007***	0.002	0.001	0.002		
Sta.EU.Neg	0.003	0.004	-0.016***	0.006		
Int.ECB.Neg	-0.003	0.004	-0.003	0.005		
Sta.ECB.Neg	0.021***	0.007	-0.003	0.004		
Sta.RA.Neg	0.017**	0.007	-0.009	0.007		
Dec.RA.Neg	0.012***	0.004	-0.002	0.004		
Sta.Ger.Pos	0.000	0.003	-0.006	0.005		
Dec.Ger.Pos	-0.006	0.005	-0.034***	0.012		
Sta.EU.Pos	-0.007	0.005	-0.00 I	0.009		
Dec.EU.Pos	-0.041***	0.011	-0.015	0.012		
Int.ECB.Pos	0.030****	0.012	-0.077***	0.027		
Sta.ECB.Pos	-0.037***	0.009	-0.034***	0.006		
Dec.ECB.Pos	-0.021**	0.009	-0.003	0.016		
Dec.RA.Pos	-0.003	0.007	0.009**	0.004		
Sta.Ger.Mix	-0.005**	0.002	0.006**	0.002		
Sta.EU.Mix	-0.012***	0.004	0.006	0.005		
Dec.EU.Mix	-0.004	0.006	0.012***	0.004		
Sta.ECB.Mix	0.006	0.019	-0.019**	0.010		
2009.Q2	-0.007**	0.003				
2009.Q3	-0.008**	0.003				
2009.Q4	-0.003	0.003				
2010.Q1	-0.001	0.004				
2010.Q2	0.013***	0.004				
2010.Q3	-0.002	0.003				
2010.Q4	-0.002	0.003				
2011.QI	-0.004	0.003				
2011.Q2	-0.001	0.003				
2011.Q3	-0.001	0.004				
2011.Q4	-0.000	0.003				
2012.QI	-0.008*	0.004				
2012.Q2	-0.002	0.003				
2012.Q3	-0.003	0.003				
2012.Q4	-0.003	0.003				
Y _{t-1}	0.219***	0.032				
Y _{t-2}	-0.075***	0.024				
B-SE-Y-AR	0.844					

Table 2. Full results for the AR(2)DL panel model.

Note: *p < 0.1, **p < 0.05, ***p < 0.01; $R^2 = 0.126$; N = 5185. The events have lags [0, 1] represented in columns 2–3, and 4–5, respectively. The first quarter of 2009 is base category for the fixed effects. In the first column, events are denoted: Form.Actor.Direction, cf. Table I. B-SE-Y-AR gives the *p*-value from the LM test for AR(1) by Bera, Sosa-Escudero and Yoon. The standard errors are based on a generally heteroskedasticity consistent covariance matrix.

underline the importance of distinguishing between what policy-makers say and what they actually do. The finding that ECB statements matter more than ECB decisions is also consistent with the argument above regarding the differences between the ECB and the other actors. Although it should be noted that our coding strategy mainly captures the strongest and most important ECB statements, these statements from the ECB appear to enjoy far greater credibility than those of other actors. Our results thus concur with more policy-orientated studies on the Euro crisis, showing that the ECB was able to reassure markets by what is now commonly known as forward guidance. Markets seem to have believed that the ECB would honour its commitment to save the Euro.

Hypothesis 2, which holds that effects should be weaker for mixed results, also appears to hold, as no mixed signal is found to have a significant effect, while several types of positive and negative signals do. This underlines the importance of distinguishing between clearly positive or negative signals, and more ambivalent ones. Eurozone crisis meetings that produced mixed results had no significant effects on spreads. This result is all the more important as many of the most important attempts by the EU to reassure markets fall under this category. More generally, the results presented above confirm the overall argument of this study that European politics plays an important role for investors' assessments of default risks.

Having presented the results of our main model, we now turn to a set of robustness checks. First, while our diagnostic tests suggest the countries in question are sufficiently similar to be analysed together, a relevant question is whether the results may be driven by specific countries, rather than capturing general patterns. In Figure 3, we therefore report the results of country specific models.⁹ For presentational convenience, and as the statistical power of these models is limited, we focus on the point estimates of the parameters (the full results are available in an Online Appendix). As we might expect, the spread of the estimates generally reflects the size of the confidence intervals in Figure 2. More importantly, however, for the event types shown to have significant effects in Figure 2, the country-specific estimates consistently have the same sign. In other words, the effects reported in Figure 2 appear to apply quite generally, even if the magnitudes vary somewhat.

Figure 3 also shows estimates from country-specific GARCH models (Bollerslev, 1986). These models have a conditional mean equal to the AR(2)DL model given in equation 1, and a GARCH(1,1) variance model. In other words, the conditional variance is given by

$$\sigma_t^2 = \omega_0 + \omega_1 \varepsilon_{t-1}^2 + \omega_2 \sigma_{t-1}^2 \tag{2}$$

where ε^2 is an ARCH term, σ^2 is a GARCH term, and ω is a vector of coefficients. Applying Engle's ARCH-LM test to these models confirms that they are sufficient to remove ARCH effects from the data (Engle, 1982). While the GARCH estimates are not directly comparable with the OLS ones, it is instructive to see whether GARCH models would yield notably different results.

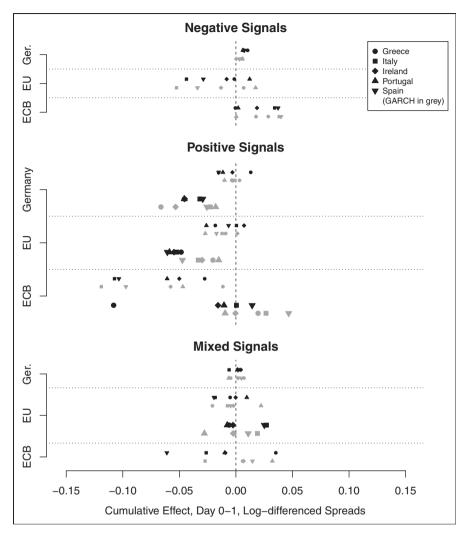


Figure 3. ARDL and ARDL-GARCH(1,1) estimates by country.

Note: The reported effects are calculated as $\hat{\beta}_0 + \hat{\beta}_1$. Small symbols represent statements, large symbols decisions. ARDL estimates are given in black, AR(2)DL-GARCH(1,1) estimates are given in grey. The ARDL models are AR(3) for Greece and Spain, and AR(2) for other countries.

The AR(2)DL-GARCH(1,1) estimates in Figure 3 are generally quite similar to the AR(2)DL estimates, with minor differences in the magnitudes. Most importantly, as in the case of the country-specific ARDL estimates, where Figure 2 reports significant effects, the GARCH estimates consistently have the same sign. This again confirms that the panel model underlying Figure 2 is reasonably specified and capturing a general pattern.

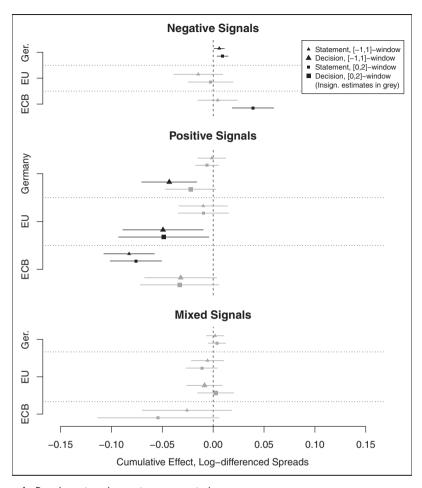


Figure 4. Results using alternative event windows. Note: The reported effects are calculated as $\sum_{l=1}^{3} \hat{\beta}_{l}$, where *l* represents the leads/lags of the event matrix. The error bars give 95% confidence intervals; statistically significant estimates are shown in black, insignificant ones in grey. The standard errors are calculated using generally heteroskedasticity consistent covariance matrices.

Another key question is whether the results reported in Figure 2 hinge on the selected [0, 1] window. To test this, Figure 4 reports panel models similar to equation 1, but expanding the window one day in each direction. In other words, the model captures [-1, 1] and [0, 2] windows, by (respectively) adding leads and lags of the event matrix. Interestingly, while retaining their direction, two estimates that are significant in Figure 2 each lose their significance in one of the two alternative specifications shown in Figure 4. While this may reduce our confidence in these two estimates, we can also give these results a substantive interpretation. Negative ECB statements have a weaker effect when we include movements on the preceding day,

and a stronger effect when we include the movements two days after. In other words, the statements may appear to take the market by surprise, and then have a delayed effect in the expected direction. Positive German decisions, on the other hand, have a weaker effect when we include movements two days after they take place. This may suggest that their effects are somewhat temporary, and partly reversed by subsequent reactions in the opposite direction. Overall, however, the key point to notice is that most of the significant estimates in Figure 2 are very similar in Figure 4, suggesting the results generally are quite robust to the choice of event windows.

Still, as the case of positive German decisions illustrate, a key question is how long the effects we find last. We have focused our analysis on short-term effects to be confident in the conclusions we draw. Over a longer time-horizon, identifying the effect of a specific signal becomes hard, if not impossible. Therefore, we do not attempt to model what happens outside the event windows used in the analysis. However, as mentioned in the methods section, the bond spreads series are integrated, retaining a perfect memory of previous shocks. Thus, short-term changes will have lasting impacts, unless they are fully reversed outside the event windows. In other words, while we leave the issue of long-term effects aside here, the changes we identify are likely to have long-term consequences.

Conclusion

The growing dependence of governments on international bond markets is a key feature of the international economic order. Rising yields on sovereign debt not only burden states' budgets and limit their ability to use fiscal policy pro-actively, but can even push otherwise solvent states to the brink of default. Preserving markets' trust is thus one of the key aims of economic policy-making. Hitherto, studies of default risk have mainly focused on the role of national policy-making, while the role of external actors has garnered limited academic interest.

We have examined this issue by looking at Europe's sovereign debt crisis. The more investors question the solvency of a Eurozone country, the more we expect their trust in the Eurozone's commitment to rescue stressed economies to matter. The period we investigate (2009–2012) is thus one in which European-level policy-making should be particularly important, and our results are likely to be more pronounced than they would be for other periods. This is consistent with the argument that the reactions of financial markets vary over time (D'Agostino and Ehrmann, 2013; De Haan et al., 2014). Notably, most of the events we examine took place before ECB President Mario Draghi's pledge to do 'whatever it takes' (on 26 July 2012), and our results mainly apply to this period. If we exclude all events after this point (including the speech itself), all our substantive results would remain as reported. However, our data do not permit us to reliably assess whether events after this point had weaker effects (which may be likely), and we leave it for future research to examine this issue further.

Our results suggest that policy-makers are indeed able to reassure markets by sending clearly positive signals. However, the effect of such signals depends on the credibility of the actors involved. We argue that credible actors are able to move markets through their statements, while less-credible actors need substantial decisions to reassure markets, as their statements are largely discounted as cheap talk. In line with these expectations, we find that positive statements by the ECB have a significant effect on spreads, while those from Germany and the EU are largely ignored. In the eyes of investors, independent central bankers appear to enjoy far greater credibility than officials from either Germany or the EU, allowing ECB decisions to be anticipated based on earlier statements. Accordingly, decisions by Germany and the EU produce clear and immediate reactions, while decisions by the ECB appear to be anticipated to the extent that they do not have short-term effects.

With regard to negative signals, we find that statements by Germany and the ECB have significant effects on spreads. Our results thus lend at least partial support to the argument that negative signals generally have increased bond spreads (Beetsma et al., 2013; Mohl and Sondermann, 2012). Furthermore, the effect of negative German statements is consistent with the claim that Germany's reluctant approach has increased the GIIPS' spreads, making the crisis worse (e.g. Paterson, 2011). However, the effect of positive German decisions also illustrates that Germany's role is somewhat more ambiguous than this claim suggests. Lastly, we find no significant effects of mixed statements and decisions. As many important EU crisis meetings indeed had mixed outcomes, this finding might to some extent explain why EU decisions have been seen as ineffective by many observers.

Overall, our findings indicate that European politics does have a significant impact on the price of sovereign debt. What European policy-makers say and do regarding bail-outs and the extent of risk-sharing inside the EMU matters a great deal to bond markets. However, our study also demonstrates the importance of simultaneously distinguishing between positive, negative and mixed signals, between statements and decisions, as well as between credible and less-credible actors. Lastly, it could be noted that while our results are consistent with the argument that credible statements permit anticipation of decisions, further research could strengthen this argument by employing more direct tests. Such research could link decisions to statements and those that could not. According to our argument, we would expect stronger effects for unpredictable decisions than for predictable ones. Similarly, we should see greater effects for statements that allow the anticipation of later decisions.

Acknowledgements

The authors have contributed equally and are listed in alphabetical order. This paper was presented at the ECPR General Conference, Glasgow, 3–6 September 2014, and at the 55th Annual Convention of the International Studies Association (ISA), Toronto, 26–29 March 2014. We are very grateful for comments and advice from Michael Bechtel, Steve Heinke, Cavit Pakel, Frank Schimmelfennig, Gerald Schneider, Stefanie Walter, Andreas Wenger,

Thomas Winzen, three anonymous reviewers, and members of the ETH colloquium on European Politics, as well as the participants of the annual retreat of the ETH Center for Security Studies.

Funding

This research received no specific grant from any funding agency in the public, commercial, or not-for-profit sectors.

Notes

- 1. Some of the events we coded here also involved the International Monetary Fund (IMF), which contributed to and (as a part of the Troika) monitored Greece's, Ireland's and Portugal's rescue packages. The IMF's contributions were announced on the same days as the EU's, but represented a minor share of all programs, and the IMF played a role in only seven out of all 55 events we coded for the EU. Similarly, Ireland's rescue package included minor contributions by the UK, Denmark and Sweden (all announced on the same day). We still refer to these events as EU decisions, as the EU's contributions were by far the largest.
- 2. While we do not claim that Eurointelligence is itself the main source of information for investors, it nonetheless captures the most important daily statements and decisions within the Eurozone. Over our sample period, the daily newsflash was compiled by the same international team and should thus be free of any selection biases with regard to relevant statements and decisions of different actors over time.
- 3. For bond yield data, we use daily closing values obtained from Thomson Reuters ECOWIN.
- 4. Credit default swaps (CDS) are often seen as an alternative measure for the risk of default. However, (Badaoui et al., 2013: 2992) argue that 'sovereign CDS spreads are highly driven by liquidity (55.6% of default risk and 44.32% of liquidity) and that sovereign bond spreads are less subject to liquidity frictions and therefore could represent a better proxy for sovereign default risk (73% of default risk and 26.86% of liquidity)'. Moreover, Greece's debt restructuring in 2012 highlighted that a sovereign default does not necessarily trigger CDS contracts as banks voluntarily accepted losses on their holdings of Greek bonds (Arce et al., 2013). For these reasons, we focus on bond spreads instead of CDS, although we would expect CDS to yield substantively similar results.
- 5. As we would expect, before differencing, the Phillips–Perron (PP) Unit Root Test cannot reject the null-hypothesis of a unit root (I(1)) for any series, while Kwiatkowski–Phillips–Schmidt–Shin (KPSS) test rejects the null of stationarity for all series. After log-differencing, the PP test rejects the unit root hypothesis for all series, while the KPSS tests keeps the null of stationarity.
- 6. This applies after we have moved all non-trading day events to the first subsequent trading day. More importantly, two cases cannot be analysed because of singularity: the ECB and Germany only have one negative decision each, and these take place on the same day, 29 February 2012. In other words, the signals are perfectly collinear, and their effects cannot be distinguished. We thus exclude these from the analysis. It should be noted, however, that including an indicator for this date (to capture their combined effect) would not result in a significant estimate. Of the three event types with a single occurrence, this leaves only one (a mixed German decision). As this single occurrence

does not make for reliable estimation, we exclude this event as well. It should be noted, however, that including these events does not affect the reported results.

- 7. The Lagrange multiplier test for AR(1) by Bera, Sosa-Escudero and Yoon (2001), which is locally robust to random effects and has absence of AR as the null hypothesis, gives p < 0.001 without lags, p = 0.083 with one lag, and p = 0.844 with two lags. Similarly, the heteroskedasticity-robust Wooldridge (2002) test for AR(1) in fixed effects models (here implemented on a fixed effects version of our model) gives p < 0.001 without lags, p = 0.419 with one lag, and p = 0.933 with two lags.
- 8. Note that the full effects over the event window will be somewhat larger due to the autoregressive component in the model. A small and rapidly decaying effect will also remain outside the window. More specifically, the effects at any given time would be given by respective impulse response functions (IRFs). In our case, we generally find a positive coefficient on the first lag of the dependent variable, and a smaller, negative coefficient on the second lag. This implies a moderate autoregressive pattern with effects decaying faster than the exponential decay of a simpler AR(1) model. While IRFs are fairly straightforward to calculate, their confidence intervals represent a more complicated econometric issue (Lütkepohl et al., 2013). In this case, the IRFs are not of particular interest, and we leave the autoregressive pattern aside.
- 9. For Greece and Spain, we specify AR(3)DL models instead of AR(2)DL, as models of the latter kind show signs of remaining AR disturbances, but this issue makes virtually no difference with regard to the estimates of interest.
- 10. Future research could also look into the determinants of economic policy making and investigate whether the crisis has 'weakened the link between public opinion and policy making, as the task of pleasing the public has been balanced with the more pressing task of pleasing the market' (Bølstad, 2015).

References

- Aizenman J, Hutchison M and Jinjarak Y (2013) What is the risk of European sovereign debt defaults? Fiscal space, CDS spreads and market pricing of risk. *Journal of International Money and Finance* 34: 37–59.
- Arce O, Mayordomo S and Peña JI (2013) Credit-risk valuation in the sovereign CDS and bonds markets: Evidence from the Euro area crisis. *Journal of International Money and Finance* 35(0): 124–145.
- Badaoui S, Cathcart L and El-Jahel L (2013) Do sovereign credit default swaps represent a clean measure of sovereign default risk? A factor model approach. *Journal of Banking and Finance* 37(7): 2392–2407.
- Bechtel MM (2009) The political sources of systematic investment risk: Lessons from a consensus democracy. *The Journal of Politics* 71(2): 661–677.
- Bechtel MM and Schneider G (2010) Eliciting substance from 'hot air': Financial market responses to EU summit decisions on European defense. *International Organization* 64(2): 199–223.
- Beetsma R, Giuliodori M, de Jong F, et al. (2013) Spread the news: The impact of news on the European sovereign bond markets during the crisis. *Journal of International Money and Finance* 34: 83–101.
- Beirne J and Fratzscher M (2013) The pricing of sovereign risk and contagion during the European sovereign debt crisis. *Journal of International Money and Finance* 34: 60–82.

- Bera AK, Sosa-Escudero W and Yoon M (2001) Tests for the error component model in the presence of local misspecification. *Journal of Econometrics* 101(1): 1–23.
- Bernhard W and Leblang D (2006) *Democratic processes and financial markets: Pricing politics*. Cambridge: Cambridge University Press.
- Bollerslev T (1986) Generalized autoregressive conditional heteroskedasticity. *Journal of econometrics* 31(3): 307–327.
- Bølstad J (2015) Dynamics of European integration: Public opinion in the core and periphery. *European Union Politics* 16(1): 23–44.
- Breen M and McMenamin I (2013) Political institutions, credible commitment, and sovereign debt in advanced economies. *International Studies Quarterly* 57(4): 842–854.
- Bruegel (2014) Eurocrisis timeline. Available at: http://www.bruegel.org/blog/eurocrisistimeline/ (accessed 13 February 2014).
- Büchel K (2013) Do words matter? The impact of communication on the PIIGS' CDS and bond yield spreads during Europe's sovereign debt crisis. *European Journal of Political Economy* 32: 412–431.
- Corsetti G and Dedola L (2011) Fiscal crises, confidence and default. A bare-bones model with lessons for the Euro area. Available at: https://sites.google.com/site/giancarlocorsetti/ (accessed 13 February 2014).
- Corsetti G, Kuester K, Meier A and Müller G (2013) Sovereign risk and belief-driven fluctuations in the Euro area. IMF Working Paper, November 2013.
- D'Agostino A and Ehrmann M (2013) *The pricing of G7 sovereign bond spreads—the times, they are a-changin.* ECB Working Paper Series 1520.
- De Grauwe P and Ji Y (2012) Mispricing of sovereign risk and macroeconomic stability in the Eurozone. *Journal of Common Market Studies* 50(6): 866–880.
- De Grauwe P and Ji Y (2013) Self-fulfilling crises in the Eurozone: An empirical test. *Journal of International Money and Finance* 34: 15–36.
- De Haan L, Hessel J and van den End JW (2014) Are European sovereign bonds fairly priced? The role of modelling uncertainty. *Journal of International Money and Finance* 47: 239–267.
- Engle RF (1982) Autoregressive conditional heteroscedasticity with estimates of the variance of United Kingdom inflation. *Econometrica: Journal of the Econometric Society* 50(4): 987–1007.
- Eurointelligence (2014) Eurozone blog. Available at: http://www.eurointelligence.com (accessed 13 February 2014).
- European Commission (2014) Eurozone blog. Available at: http://ec.europa.eu/economy_finance/crisis/2010-05_en.htm (accessed 13 February 2014).
- Fama EF (1991) Efficient capital markets: II. The Journal of Finance 46(5): 1575–1617.
- Gade T, Salines M, Glöckler G and Strodthoff S (2013) Loose lips sinking markets? The impact of political communication on sovereign bond spreads. ECB Occasional Paper Series 150, June 2013.
- German Bundestag (2014) Plenarprotokolle. Available at: http://suche.bundestag.de/plenarprotokolle/search.form (accessed 13 February 2014).
- Ghosh AR, Ostry JD and Qureshi MS (2013) Fiscal space and sovereign risk pricing in a currency union. *Journal of International Money and Finance* 34: 131–163.
- Goldbach R and Fahrholz C (2011) The Euro area's common default risk: Evidence on the Commission's impact on European fiscal affairs. *European Union Politics* 12(4): 507–528.
- Hatchondo JC and Martinez L (2010) The politics of sovereign defaults. *Economic Quarterly* 96(3): 291–317.

- Kennedy P (2008) A Guide to Econometrics. Oxford: Blackwell Publishing.
- King G and Roberts ME (2014) How robust standard errors expose methodological problems they do not fix, and what to do about it. *Political Analysis*. DOI: 10.1093/pan/ mpu015.
- Kolb RW (2011) Sovereign Debt Theory, Defaults, and Sanctions. Hoboken, NJ: John Wiley & Sons.
- Lane PR (2012) The European sovereign debt crisis. *Journal of Economic Perspectives* 26(3): 49–68.
- Lütkepohl H, Staszewska-Bystrova A and Winker P (2013) Comparison of methods for constructing joint confidence bands for impulse response functions. *International Journal of Forecasting*. Epub ahead of print 8 December 2013. DOI: 10.1016/ j.ijforecast.2013.08.003.
- MacKinlay AC (1997) Event studies in economics and finance. *Journal of Economic Literature* 35(1): 13–39.
- McMenamin I, Breen M and Muñoz-Portillo J (2015) Austerity and credibility in the eurozone. European Union Politics 16(1): 45–66.
- Mink M and de Haan J (2013) Contagion during the Greek sovereign debt crisis. *Journal of International Money and Finance* 34: 102–113.
- Mohl P and Sondermann D (2012) Has political communication during the crisis impacted sovereign bond spreads in the Euro area? *Applied Economics Letters* 20(1): 48–61.
- Mosley L (2003) *Global Capital and National Governments*. New York: Cambridge University Press.
- Mosley L (2004) Government–financial market relations after EMU: New currency, new constraints? *European Union Politics* 5(2): 181–209.
- Paterson WE (2011) The reluctant hegemon? Germany moves centre stage in the European union. *Journal of Common Market Studies* 49(s1): 57–75.
- Sattler T (2013) Do markets punish left governments? The Journal of Politics 75(2): 343-356.
- Schneider G, Bechtel M and Fahrholz CH (2009) Krieg, Kooperation, Kursverlauf: Die Internationale Politische Ökonomie von Finanzmärkten. Wiesbaden: VS Verlag für Sozialwissenschaften.
- Smeets D and Zimmermann M (2013) Did the EU summits succeed in convincing the markets during the recent crisis? *Journal of Common Market Studies* 51(6): 1158–1177.
- White H (1980) A heteroskedasticity-consistent covariance matrix estimator and a direct test for heteroskedasticity. *Econometrica: Journal of the Econometric Society* 48(4): 817–838.
- Wooldridge JM (2002) Econometric Analysis of Cross-Section and Panel Data. Cambridge, MA: MIT Press.